

# THE SCIENCE OF WARMTH

We pioneered and continually work to improve radiant heat technology to generate constant, comfortable warmth in your home.

### **RADIANT HEAT**

We put radiant warmth into every fire. You can feel it.

### **ENHANCED FLAME**

Our fires create realistic, soothing flames and ambient glowing embers that radiate heat.

#### SAFETY

Our fires are put through rigorous safety testing in our in-house CSA approved lab.

### **ALUMINIZED STEEL**

Lightweight, high temperature aluminized steel firebox and heat exchanger deliver efficient warmth.

### ON COVER:

L1
BIRCH 1505BLKV2
FLUTED BLACK LINER 1515FBL
1" ADJUSTABLE TRIM 1575LFB

### **V-CLASS BURNER**

High temperature precision stainless steel burner creates a new level of radiant fire and aesthetics.

PROUDLY MADE IN NORTH AMERICA

### **HEATSHIFT SYSTEM®**

HeatShift redirects the convective heat from our fireplaces, helping valued artwork, a TV or construction materials stay cooler.

### **ADJUSTABLE HEAT**

Our remote controls provide adjustable flame for constant, even warmth without having to cycle the fire on and off.

### **EFFICIENCY**

Radiant heat gas fireplaces are up to 30% more efficient than central forced air systems.

### REALISTIC LOGS

High definition, low mass fiber ceramic logs heat up and glow quickly, radiating warmth.

### **CERAMIC GLASS WINDOW**

Durable and robust ceramic glass improves radiant performance.

**BIRCH LOGS** 

Please Note: Printed images may vary from actual product. All product information is accurate at time of printing and is subject to change. For more information, visit valorfireplaces.com

Copyright Miles Industries Ltd. 2024 Designed and manufactured by Miles Industries Ltd.




**L1 40" VIEW** (ALSO AS L1 SEE-THRU ABOVE)



L2 50" VIEW

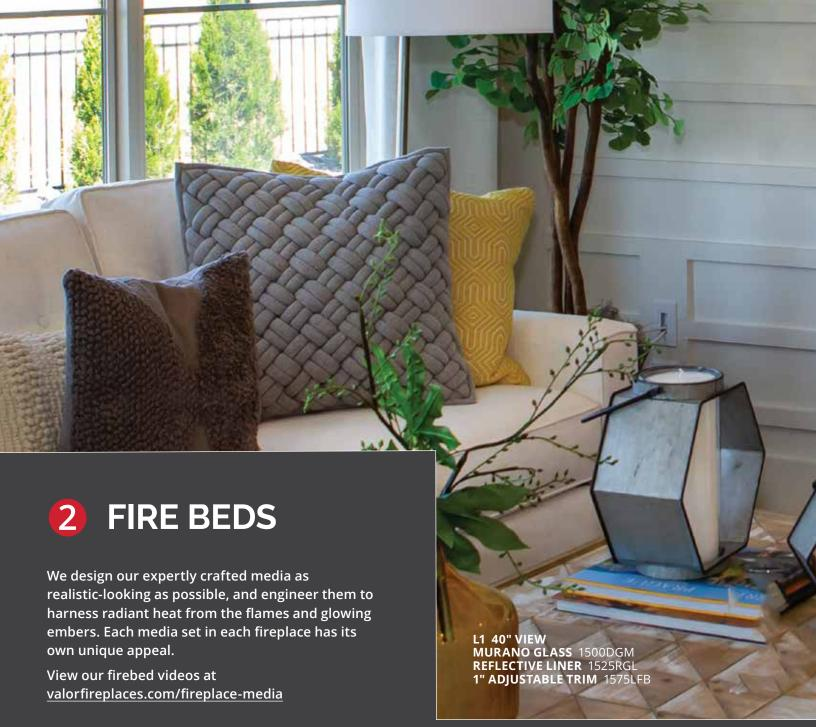




L3 64" VIEW







### **BIRCH**



### LONG BEACH DRIFTWOOD





SPLITWOOD





ROCKS AND SHALE (NOT AVAILABLE ON L3)





### **3** LINERS

Selecting a liner is an important choice, particularly in linear fireplaces where the liner features prominently.

Choose a liner that complements your logs as well as your fireplace's surround. Liners can appear quite different, depending on if the fire is on or off.

Visit a Valor dealer to see a sample in person. Or, view our firebed videos at valorfireplaces.com/fireplace-media

### **FLUTED BLACK**

Provides a graphic contrast, defining the lighter fuel bed and fire.






### REFLECTIVE BLACK GLASS

High definition glass contrasts and enhances the appearance of the firebed and flames.



### **PLAIN BLACK LINER**

This liner is painted black for a minimalist, elegant style.





L3 64" VIEW
BIRCH 1800BLK
REFLECTIVE LINER 1825RGL
CLEAN INSTALL KIT 1830CIK



Speak with your local Valor Dealer or go to valorfireplaces.com to find out more about our types of trim.



CLEAN INSTALL KIT (NEW 1¼ depth" )

The CIK makes it easier to finish flush up to the tile for a clean finish. Our finer mesh, on the CIK only, is barely visible.

HeatShift required.



# 5 VALOR 10: REMOTE

Standard throughout the Linear Series, Valor's interactive remote control has up-to-the-moment information on the state of your fireplace, such as temperature, and other customizable settings. To find out more, go to valorfireplaces.com/remote



# VALOR 10: APP

The Valor 10 remote pairs with the Valor 10 App so you can control your linear fireplace with your smartphone. To find out more, go to <u>valorfireplaces.com/valor10</u>





## 6 HEATSHIFT™

### **KEEPS WALL COOLER**

Pioneered by Valor, our unique HeatShift System naturally circulates up to 125 cubic feet of convective heat per minute through hidden ducts and back into the room—avoiding surface areas above the fireplace.

So valued artwork, a TV or construction materials stay cooler—ideal for wood cladding.

### **IMPROVES PERFORMANCE**

Harnessing convective warmth, up to 60% of fireplace heat rises and flows through HeatShift and back into the room. The remaining radiant heat emanates from the fireplace, keeping you warm.

### **DESIGN FLEXIBILITY**


- Run standard finishing materials right up to the fireplace surround, including drywall, wood, tile, and stone.
- Install mantels lower than usual at a one-to-one ratio of depth to height from the fireplace surround when using HeatShift.
- Several flexible options for construction and design

### **CONSTRUCTION MADE EASY**

Unlike many competing products, HeatShift is built and designed in North America for North American homes, meeting building code requirements.

### NO ELECTRICITY REQUIRED

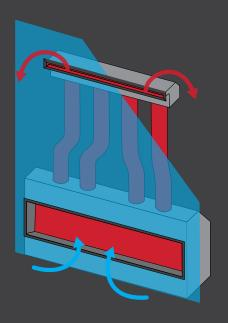
- Heatshift circulates heat naturally using gravity and Valor product ingenuity—no need for a fan or electricity. No power no problem.
- Valor fully ducts HeatShift for clean, safe air quality.

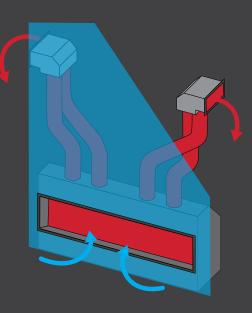


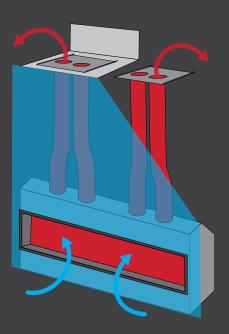
FRONT OUTLET

SIDE OUTLETS

**TOP HIDDEN VALANCE** 

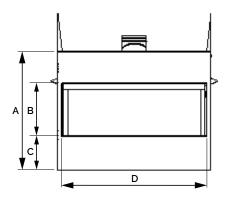






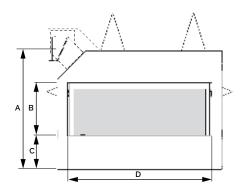
### **DIMENSIONS**

L1



<u>L1</u>		L1 S-T
Α	32%	33%
В	14½	141/2
C	9%	9%
D	3911/16	3911/16

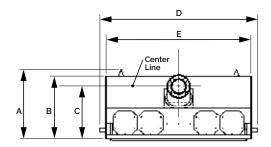
L1 SEE-THRU



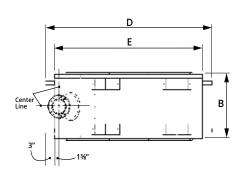


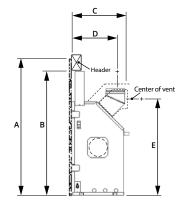
ALWAYS REFER TO THE MANUAL FOR COMPLETE AND ACCURATE INSTALLATION INSTRUCTIONS. valorfireplaces.com/manuals



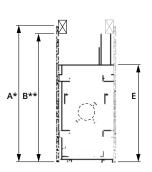


<u>L1</u>		L1 S-T
Α	19%	_
В	18	18½
С	151/16	_
D	46	51
Е	42	451/4





<u>L1</u>		L1S-T
Α	441/2*	441/2*
В	43**	43**
С	18½	_
D	151/16	_
Е	33%	32%

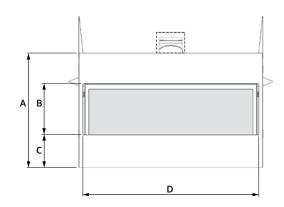


- \*Minimum to top of cement board
- \*\*Minimum to underside of header



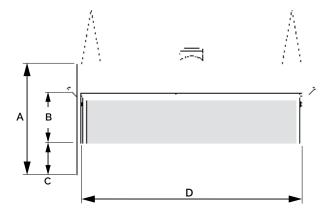






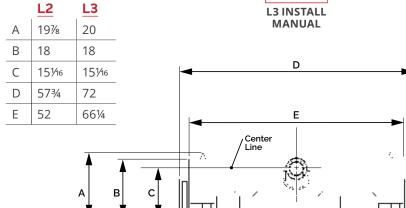
L2

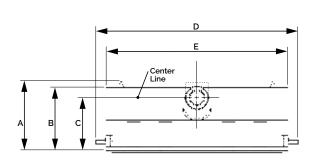
	<u>L3</u>	
Α	32%	32%
В	14½	14½
С	9%	9%
D	4911/16	64

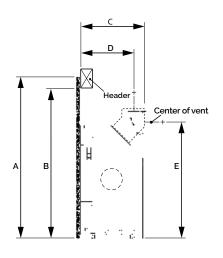




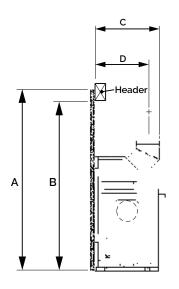
L2 INSTALL MANUAL







<u>L2</u>		<u>L3</u>
Α	441/2*	49%*
В	43**	48**
С	18½	18%
D	151/16	151/16
Е	33%	_



\*Minimum to top of cement board

<sup>\*\*</sup>Minimum to underside of header

### **SPECIFICATIONS**

1 ENGINES DIRECT VENT	<u>L1</u>	L1 S-T	<u>L2</u>	<u>L3</u>
Natural Gas	1500KN	1600KN	1700KN	1800KN
Propane	1500KP	1600KP	1700KP	1800KP

### 2 FUEL BEDS

Birch	1505BLKV2	1505BLKV2	1705BLKV2	1800BLK
Long Beach Driftwood	1505DWKV2	1505DWKV2	1705DWKV2	1800DWKV2
Splitwood	1500SWKV2	1500SWKV2	1705SWKV2	1800SWK
Murano Glass	1500DGM	1500DGM	1700DGM	1800DGMV2
Rock and Shale	1514RSS	1514RSS	1714RSS	_

### 3 LINERS

Fluted Black	1515FBL	1615FBL	1715FBL	1815FBL
Reflective Glass	1525RGL	1625RGL	1725RGL	1825RGL
Plain Black	1560PBL	n/a	1760PBL	1860PBL

### 4 TRIMS

1" Adjustable Trim Black	1575LFB	1575LFB	1775LFB	1875LFB
Clean Install kit*	1530CIK	1530CIK	1730CIK	1830CIK
3½" Black	1550LSBV2	1550LSBV2	_	_
5¼" Black	_	_	1750LSBV2	1850LSB

<sup>\*</sup>requires HeatShift

### **5** REMOTE CONTROL

Valor 10 Remote	GV60	standard
Valor 10 app	GV60WiFi	optional
Remote Battery and Wall Switch	RBWSK	standard

### 6 HEATSHIFT (recommended)

Choose from options below:

48" Plenum + optional white Finishing Frame	LDK1 + LDK2
38" Plenum + optional white Finishing Frame	LDK4 + LDK5
30" Plenum + optional white Finishing Frame	LDK9 + LDK10
14" Plenum (2), including white Grilles	LDK3
Top hidden valance	LDK7

### **OPTIONAL**

Outdoor Conversion Kit	GV60CKO
Remote Blower	1270RBK
Circulating Fan (for GV60VM)	1595CFKV2

### **EFFICIENCY**

BTU/Hour	Maximum Input	Minimum Input	Max. Output w/out fan	EnerGuide*
1500KN	30,000	19,000	21,705	66%
1500KP	30,000	21,000	20,409	67%
1600KN	30,000	19,000	22,116	69%
1600KP	30,000	21,000	19,198	69%
1700KN	36,000	21,000	25,916	67%
1700KP	36,000	22,500	25,347	70%
1800KN/KP	42,000	23,000	30,484	67%

Certified to ANSI Z21.88–2017/CSA 2.33–2017 Vented Gas Fireplace Heater American National Standard. CGA–2.17-91 Gas Fired Appliances for use at High Altitudes.

Use this table to determine the level of efficiency and performance of your fireplace. Rating are based on Valor's top performing fireplaces in each of the column's categories.

#### **△ WARNING**

This product can expose you to chemicals including Benzene, which is known to the State of California to cause cancer and birth defects or other reproductive harm.

For more information go to www.P65Warnings.ca.gov









<sup>\*</sup> EnerGuide Ratings and outputs have been determined without a fan/blower, using the CSA P4.1-15 test method.

