

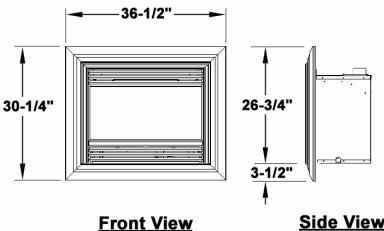




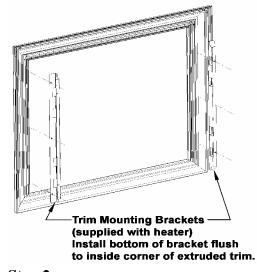
#748 CTK / 749 DTK 4 – Sided Trim Kits for G3 Inserts

INSTALLATION INSTRUCTIONS

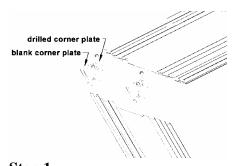
Sept. 2002



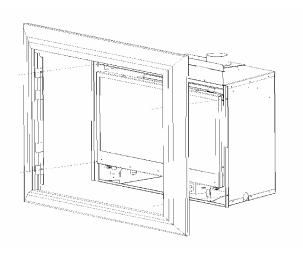
Side View



Step 2 Attatch the 2 trim mounting brackets to the side trim pieces with 3 screws for each side. The brackets should be flush at the bottom as indicated



Step 1 Slide the corner connection plates into the extruded channels of the sides and top trim pieces. Butt the mitered corners together. Fit the grub screws and tighten while maintaining the fit of the miter.



Manufactured and distributed in Western Canada and USA by

Miles Industries Ltd. 829 West Third Street, North Vancouver B.C, CANADA, V7P 3K7 Ph. (604) 984-3496 Fax (604) 984-0246

> Page 1 of 1 4000269/01