

## Valor Legend

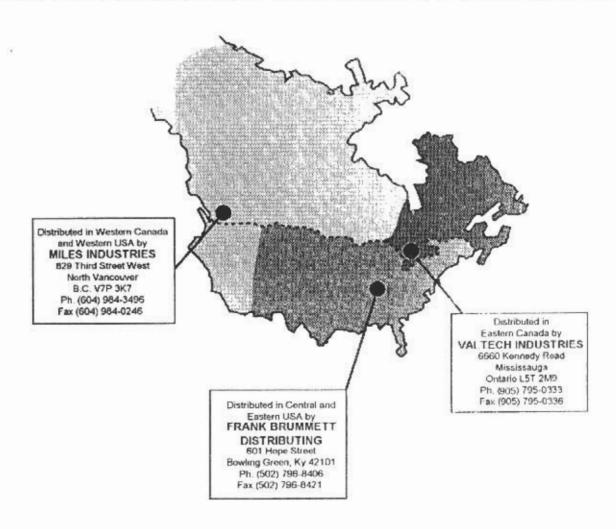


936TTN Top vent main unit 936RTN Rear vent main unit

With

901FKP Facia & Pedestal 903VKT Top vent unit 904VKR Rear vent unit

## REPAIR PARTS LIST

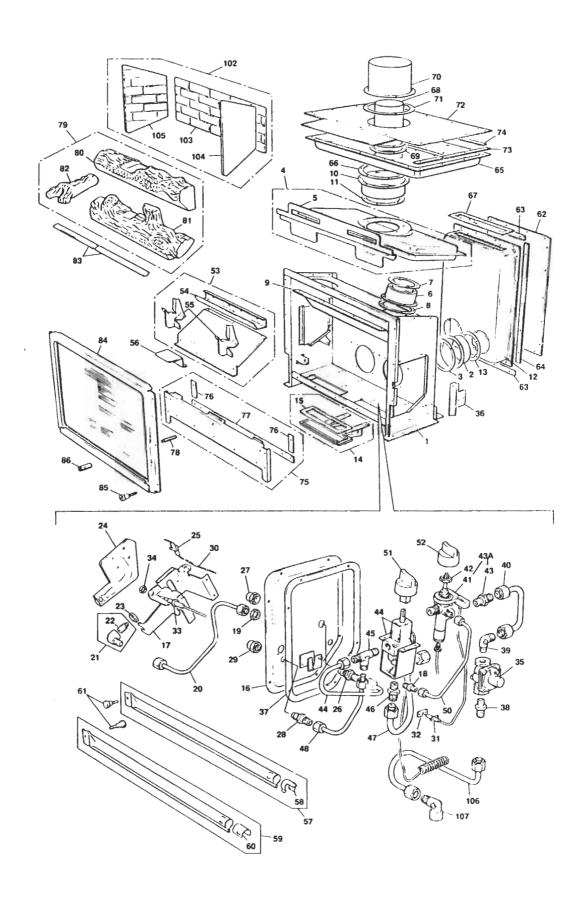


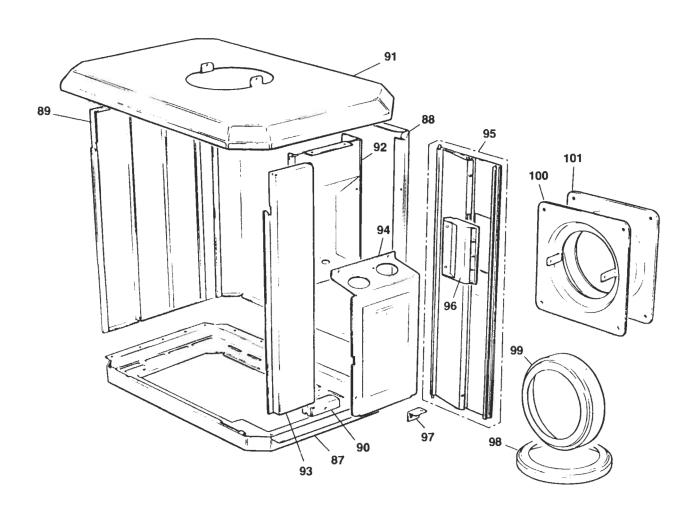
Manufactured by

Valor Heating Birmingham, England



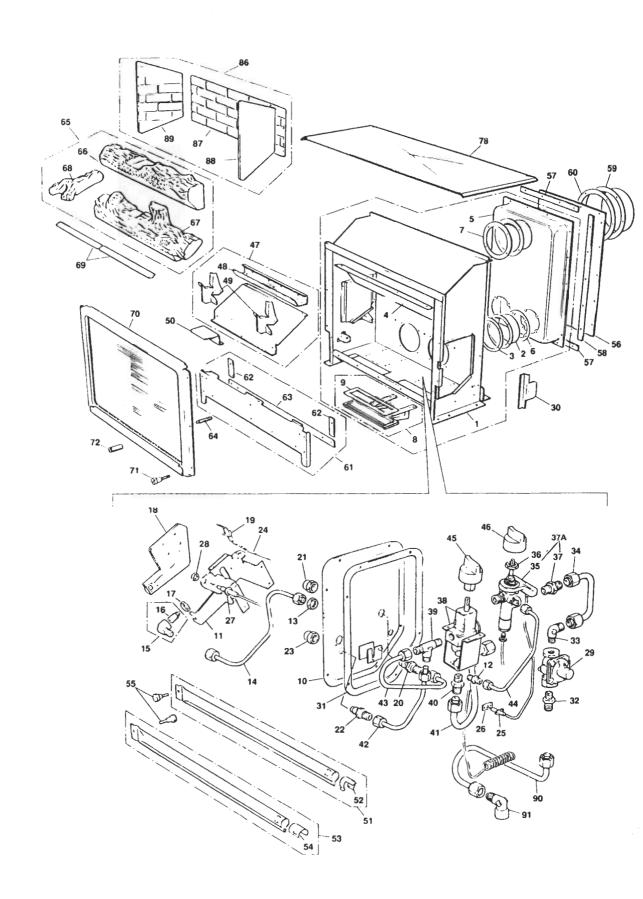


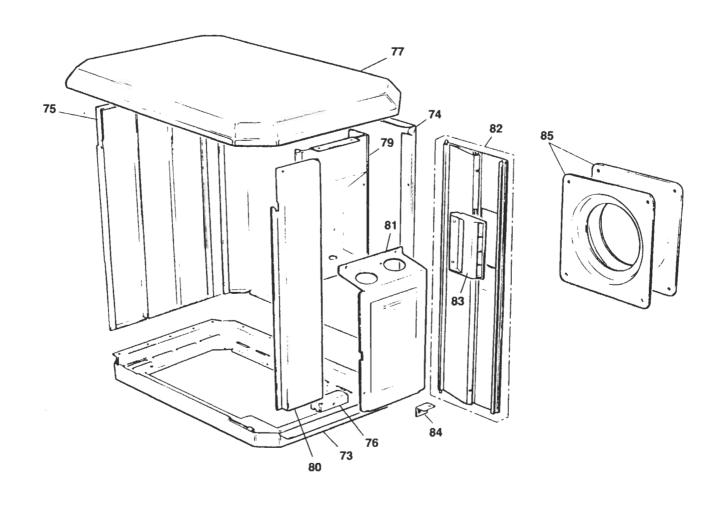




936TTN Top vent main unit			
KEY	DESCRIPTION	QUANTITY	PART#
1	Fire box	1	541569
2	Transfer port	2	523999
3	Seal	2	524009
4	Heat exchanger	11	541579
5	Heat exchanger baffle	11	541589
6	Transfer port	2	523999
7	Seel	2	524039
8	Seal	2	524009
9	Exhaust port cover	1	524049
10	Transfer port - exhaust	1	524059
. 11	Seal	1	524069
12	Air duct body	1	524079
13	Seal	2	524039
14	Pressure relief unit	2	524089
15	Pressure relief seal	2	524099
16	Fire box right side panel	11	541599
17	Cross lighting bracket	1	522909
18	Connector - Pilot pipes	1	524139
19	Locknut	1	524149
20	Pipe - Connector to pilot elbow Pilot injector & carrier	1	524169 524179
22	Pilot injector & carrier Pilot injector	1	522969
23	Locknut	1	524149
24	Pilot & cross lighting burner	1	522979
25	Electrode	1	522989
26	Injector	1	541609
	Injector carrier	1	523019
28	Injector	1	541609
29	Injector carrier	1	523019
30	Electrode lead	1	513199
31	Electrode lead connector	1	541619
32	Seal	1	541629
33	Thermocouple	1	522999
34	Locknut.	1	547759
35	Regulator (0 - 2000ft)	1	508199
	Regulator (2000 - 4500ft)	1	507019
36	Regulator bracket	1	541639
37	Seal	1	524239
38	Connector - Regulator inlet	1	539639
39	Elbow connector - Regulator outlet	1	541649
40	Pipe - Regulator to control valve	1	541659
41	Control valve	1	541669
42	Locknut	1	502739
43	Connector - Control valve inlet	1	541679
43A	Control valve and inlet	1	542199
	connector		1
44	Thermostat unit	1	541689
45	"T" connector - Thermostat	1	541699
	outlet		
46	Connector - Thermostat inlet	1	539639
47	Pipe - Control valve to	1	541709
	thermostat		
48	Pipe - Thermostat to front burner	1	541719
49	Pipe - Thermostat to rear	1	541729
50	Pino - Control volume to pilot	-	E14700
50	Pipe - Control valve to pilot connector	1	541739
51	Thermostat control knob	1	541749
52	Gas control valve knob	1	541759
53	Inlet baffle & log support unit	1	524249
54	Rear log support	1	524259
55	Front log support	2	524269

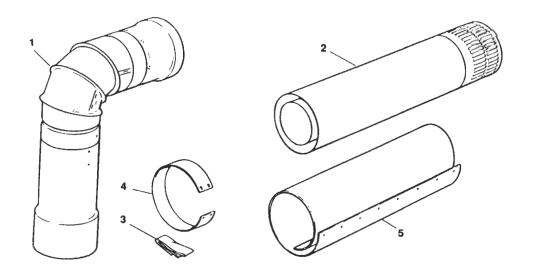
936TTN Top vent main unit			
KEY	DESCRIPTION	QUANTITY	PART#
56	Hest baffle	1 1	524729
57	Rear burner	1	524279
58	Air shutter	1 1	523079
59	Front burner & air shutter	1 1	524289
60	Air shutter	1 1	524299
61	Knurled screw	2	539799
62	Air duct back	1	541769
63	Seal	2	514709
64	Sez	2	524309
65	Air duct top	1 1	524319
66	Seal	1 1	524329
67	seai	1 1	524339
68	Exhaust collar	1 1	524349
69	Seal	1	524009
70	Inlet coilar	1	524369
71	Seal	1	524329
72	Air duct top shield	1	541779
73	Seal	2	514709
74	Seal	2	524309
	Fire box front	1	524389
76	Seel	1 2	524399
77	Seal	1	524409
	Threaced stud	1 1	549319
79	Set of ceramic logs	1	523199
80	Rear log	1	520869
81	Front log	1	523209
82	Cross log	1	520869
83	Front ceramic strip	2	524439
84	Window unit	1 1	524449
	Location screw	8	522219
86	Knuded nut	1	524469
87	Case base	1 1	541789
88	Case rear panel	1	541799
89	Case left side	1	541809
90	Thermostat capillary shield	1	541819
91	Case too	1	541829
92	Control mounting panel	1	541839
93	Case right side & door catch	1	541849
94	Control panel cover	1	541859
95	Controls access door	1	541869
96	Door handle	1	541879
97	Door retaining bracket	1 1	541889
98	Decorative vent coller for	1	541899
	appliance too		
99	Decorative vent collar for wall	1	541909
	plate		
100	Interior wall plate	1	541919
101	Exterior wall plate	1	541929
102	Set of ceremic wells	1	524479
103	Ceramic back wall	1 1	524489
104	Ceramic side wall - Right side	1	524499
105	Ceremic side wall - Left side	1	524509
106	Supply inlet pipe	1	541959
107	Supply Inlet albow	1	548899
	Instruction manual	1 1	541939



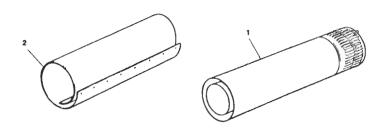


	936RTN Rear vent main unit			
KEY	DESCRIPTION	QUANTITY	PART#	
1	Fire box	1	542119	
2	Transfer port	2	523999	
3	Seal	2	524009	
4	Exhaust port cover	1	524049	
5	Collar & air duct body unit	1	524719	
6	Seal	2	524039	
7	Seal	1 .	524009	
8	Pressure relief unit	2	524089	
9	Pressure relief seal	2	524099	
10	Fire box right side panel	1	541599	
11	Cross lighting bracket	1 1	522909	
13	Connector - pilot pipes Locknut	1	524139	
14	Pipe - Connector to pilot elbow	1	524149	
15	Pilot injector & carrier	1	524169 524179	
16	Pilot injector	1	522969	
17	Locknut	1	524149	
18	Pilot & cross lighting burner	1	522979	
19	Electrode	1	522979	
20	Injector	1	520709	
21	Injector carrier	1	523019	
22	Injector	1	520709	
23	Injector carrier	1	523019	
24	Electrode lead	1	513199	
25	Electrode lead connector	1	541619	
26	Seal	1	541629	
27	Thermocouple	1	522999	
28	Locknut	1	547759	
29	Regulator	1	508199	
30	Regulator bracket	1	541639	
31	Seal	1	524239	
32	Connector - Regulator inlet	1	539639	
33	Elbow connector - Regulator	1	541649	
24	Outlet		544050	
34 35	Pipe - Regulator to control valve Control valve	1	541659	
36	Locknut	1	541669 502739	
37	Connector - Control valve inlet	1	541679	
37A	Control valve and inlet	1	542199	
0,,,	connector	'	342133	
38	Thermostat unit	1	541689	
39	"T" connector - Thermostat	1	541699	
	outlet			
40	Connector - Thermostat inlet	1	539639	
41	Pipe - Control valve to	1	541709	
-	thermostat			
42	Pipe - Thermostat to front	1	541719	
42	burner	<u> </u>	F4476-	
43	Pipe - Thermostat to rear	1	541729	
44	burner Pipe - Control valve to pilot	1	541739	
44	connector	'	541/39	
45	Thermostat control knob	1	541749	
46	Gas control valve knob	1	541759	
47	Inlet baffle & log support unit	1	524249	
48	Rear log support	1	524259	
49	Front log support	2	524269	
50	Heat baffle	1	524729	
51	Rear burner	1	524279	
52	Air shutter	1	523079	
53	Front burner & air shutter	1	524289	
5.4	Air shutter	1	524299	
54				
55	Knurled screw	2	539799	

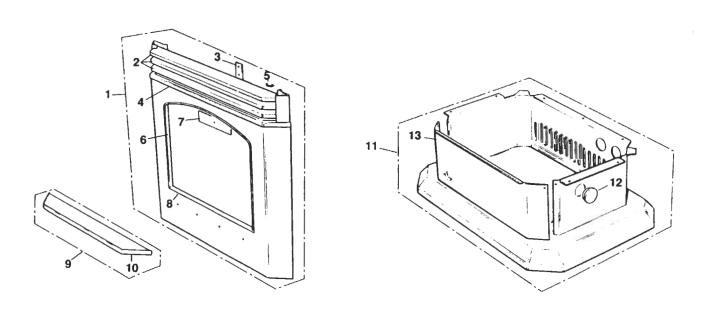
936RTN Rear vent main unit			
KEY	DESCRIPTION	QUANTITY	PART #
57	Seal	2	514709
58	Seal	2	524309
59	Inlet collar	1	524739
60	Seal	1	524329
61	Fire box front	1	524389
62	Seal	2	524399
63	Seal	1	524409
64	Threaded stud	1	549319
65	set of ceramic logs	1	523199
66	Rear log	1	520869
67	Front log	1	523209
68	Cross log	1	520889
69	Front ceramic strip	2	524439
70	Window unit	1	524449
71	Location screw	8	522219
72	Knurled nut	1	524469
73	Case base	1	541789
74	Case rear	1	542139
75	Case left side	1	541809
76	Thermostat capillary shield	1	541819
77	Case top	1	542149
78	Top panel heat shield	1	542159
79	Control mounting panel	1	541839
80	Case right side & door catch	1	541849
81	Control panel cover	1	541859
82	Controls access door	1	541869
83	Door handle	1	541879
84	Door retaining bracket	1	54188
85	Wall plate	2	54192
86	Set of ceramic walls	1	524479
87	Ceramic back wall	1	524489
88	Ceramic side wall - right side	1	524499
89	Ceramic side wall - left side	1	524509
90	Supply inlet pipe	1	541959
91	Supply inlet elbow	1	548899
-	Instruction manual	1	542169



## 903VKT Top vent unit parts



904VKR Rear vent unit parts



901FKP Plinth & facia unit parts

903VKT Top vent unit			
KEY	DESCRIPTION	QUANTITY	PART #
1	Vent unit -Appliance end (Elbow)	1	541969
2	Vent terminal	11	541979
3	Sealing tape	1	541989
4	Masking collar - Vent joint	1	541999
5	Outer vent shield tube	1	52469

904VKR Rear vent unit			
KEY	DESCRIPTION	QUANTITY	PART#
1	Vent terminal	1	542189
2	Outer vent shield tube	1	524789

901FKP Facia & pedestal unit			
KEY	DESCRIPTION	QUANTITY	PART#
1	Facia unit	1	542009
2	Air outlet louver	3	542019
3	Louver brace	1	542029
4	Facia top trim	1	542039
5	Spring clip	4	553579
6	Facia aperture top & side	1	542049
	trim		
7	Facia top heat shield	1	542059
8	Facia aperture bottom	1	542069
	trim		
9	Ashlip unit	1	542079
10	Ashlip trim	1	542089
11	Pedestal unit	1	542099
12	Fan access cap	1	510599
13	Pedestal front panel	1	542109